

ZY8101 Series Glare Free LED Floodlight

LED





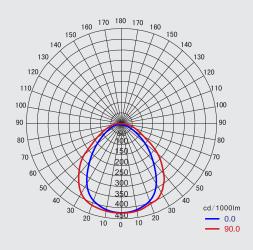








Light distribution curve



Application

It is an ideal lighting solution for the factory, station, tunnel, control room, transformer room and some other indoor places with low bay roof.

Characteristics

- With its reflector which have different angles design, it efficiently utilize the light. Have a good performance of illuminance uniformity, glare free, can avoid eyestrain to the worker.
- It adopts American CREE LED as light source, can save 60% or more on energy than the metal halide lamp.
- Efficient radiator effective solve the LED light failure caused by temperature rising, so as to ensure that LED life up to 100,000hrs.
- Equipped with world top ranking brand, Taiwan Meanwell electrical appliance with power factor 0.98, make the lamp's performance more stable and efficient.
- The locking device on the bracket will keep the lamp from shift or trembling during harsh vibration.
- The housing adopts high-tech surface spraying technology, abrasion resistance corruption, waterproof, dustproof, suitable to be used in all kinds of environments.
- 25W、40W with input voltage 18~43VAC / 18~55VDC is available.

Main parameter

Input Voltage	90~305VAC / 127~431VDC
Output Voltage	42VDC
Frequency	50Hz / 60Hz
Ingress Protection	IP66
Anti Corrosion Grade	WF2
Insulation Grade	I
Space Height Ratio	4.5
Leading-in cable diameter	6mm - 8mm
Dimension	300 × 300 × 75mm
Net Weight	4.7Kg

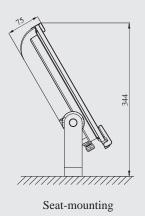
ZY8101 Series Glare Free LED Floodlight

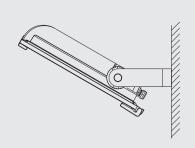


Ordering reference

Model Number Input Voltage		Light source	Rated wattage (W)	Light output (lm)	Equivalent to			
	Input Voltage				Metal Halide Lamp	Electrode Less Lamp	Energy Saving Lamp	Mercury lamp
ZY8101-L25	AC90~305V or DC127~431V	LED	25	3,300	70W	60W	80W	80W
ZY8101-L40		LED	40	5,508	100W	100W	130W	125W
ZY8101-L60		LED	60	8,138	150W	135W	180W	175W
ZY8101-L80		LED	80	9,168	175W	165W	/	250W
Optional								
ZY8101-L25-D	AC18~43V or DC18~55V	LED	25	3,300	70W	60W	80W	80W
ZY8101-L40-D		LED	40	5,508	100W	100W	130W	125W

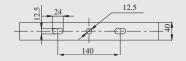
Drawing of dimension(Dimensions in mm)





SOE

Side wall-mounting



Mounting hole drawing

